

WASWG/2-WP10

INTRODUCING GUIDANCE MATERIAL ON WATER AERODROME'S INDONESIA

All the guidance material on this paper is a standard of technical and operational as stated in Indonesian MOS CASR 139 Vol. III – Water Aerodrome and Indonesian MOS CASR 139 Vol. IV – Airport Rescue and Fire Fighting Service.



A. Technical Standards - Waterside Facilities .. 1

Water Operating Area. The water operating area depends on the biggest seaplane operation, obstruction surrounding area (fix or mobile), water currents and wave action. Location will be chosen based on feasibility study of the technical, operational and environmental aspect. The dimension of water operating area; the depth of 1.8 m is preferred; a minimum depth of 1 m is adequate for single-engine operations. The length of the water operating area needs to be increased by 7 percent per 300 m of elevation above sea level to compensate for the change in density altitude.



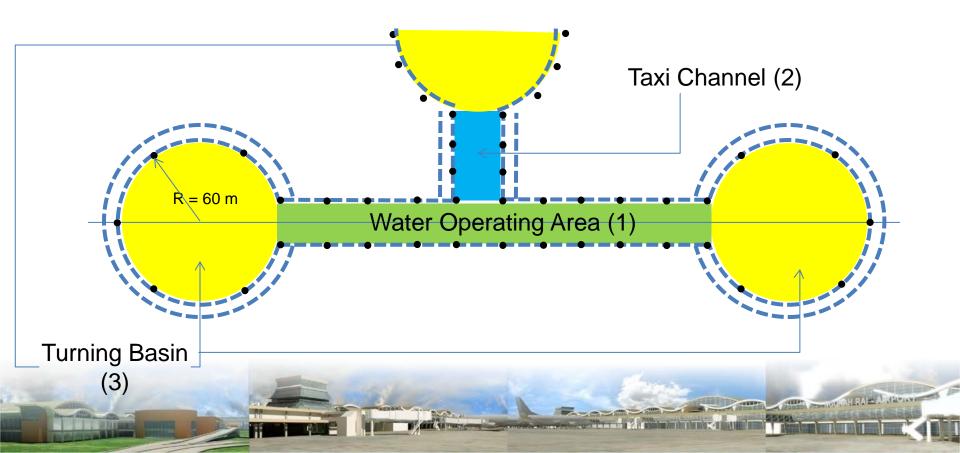
A. Technical Standards - Waterside Facilities .. 2

The Taxi Channel. A taxi channel should have a minimum width of 45 m as direct access to the onshore facility and, when possible, should be oriented so the approach to the ramp or float will be into the prevailing wind or current. A minimum clearance of 15 m should be provided between the side of the channel and the nearest obstruction.

Turning basins. A minimum radius of turning basin 60 m and should be located adjacent to the shoreline facility and at each end of the water operating area. A minimum clearance of 15 m, should be provided between the side of the turning basin and the nearest obstruction. Anchorage areas. Anchorage areas should provide maximum protection from high winds and rough water. Center to center anchor spacing, for small twin-float aircraft mooring, should not be less than twice the length of the longest anchor line plus 125 feet (38 m).



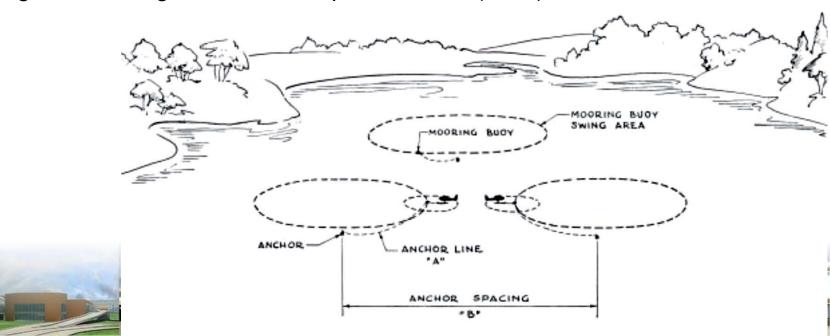
A. Technical Standards - Waterside Facilities .. 3





A. Technical Standards - Waterside Facilities .. 4

Anchorage areas. Anchorage areas should provide maximum protection from high winds and rough water. Center to center anchor spacing, for small twin-float aircraft mooring, should not be less than twice the length of the longest anchor line plus 125 feet (38 m).



INTERNATIONAL CIVIL AVIATION ORGANIZATION THE SECOND MEETING OF APAC WATER AERODROMES SMALL WORKING GROUP

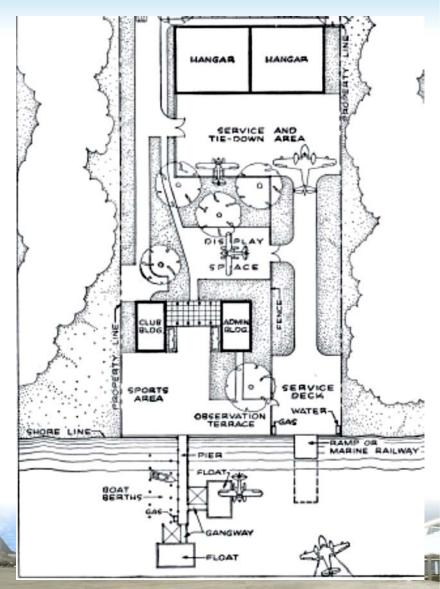
Colombo - Srilanka, 29 February – 2 March 2016



Successful constant of offit Aviat

B. Technical Standard – Shoreline Facilities .. 1

Shoreline facilities. The functions are to enable servicing, loading, unloading and mooring without removing the aircraft from the water, and to provide haul-out facilities for removing seaplanes from water for maintenance.





B. Technical Standard - Shoreline Facilities .. 2

Slipways. A slipway should be where the water level change is not greater than 0.6 m and the minimum low water depth is not less than 0.5 m. The inside dimension of the slipway should be 0.6 to 1 m wider than the floats and 1 to 1.2 m longer than the rudder down float length. A gate should be provided to dissipate wave action.

Ramps. A minimum of 30 m of unobstructed water should be available directly offshore from the ramp, in the direction from which approaches are normally made. A ramp width of 9 to12 m will accommodate aircraft in most wind, current, and tidal conditions.



B. Technical Standard - Shoreline Facilities .. 3

Fixed pier. A minimum of 30 m of unobstructed water or a turning basin should be available in the direction from which approaches are normally made to the floating pier. The minimum clearance between the centerline of a taxi route and the near faces of piers, floats, ramps, or marine railway is18 m.

Floating pier. Floating piers offer great flexibility. A small float, 3 by 4.5 m, designed to support loads up to1134 kg, will handle a single plane. Larger floats intended for mooring two or more aircraft should be designed to support gross loads up to 2268 kg.



B. Technical Standard - Shoreline Facilities .. 4

Anchor. Anchors vary in weight and shape, depending on intended use and bottom conditions. Permanent marker or lighting buoy anchors should not weigh less than 100 kg when submerged.

Mooring buoy. Mooring aircraft to buoys is a common method of parking seaplanes on the water. A mooring buoy must support the weight of the anchor line or wire rope.



B. Technical Standard - Shoreline Facilities .. 5

Lighting. Seaplane facility identification and water operating area lighting should be provided for night operations., The lightings are:

- Beacon. A lighted seaplane base can be identified by a beacon alternating white and yellow flashes at the rate of 12 to 30 flashes per minute.
- **2. Floodlights**. Floodlights or spotlights may be installed on the shore to illuminate aprons, floats, ramps, and piers.

Weather aid facilities, Aid facilities for weather, wind direction and speed observation.



B. Technical Standard - Shoreline Facilities .. 6

Windsock. Windsock should clearly visible from 200 feet, orange or orange-white and with the following sizes:

	Diameter of Big Circle	Length	Diameter of Small Circle
		2.40 am	
Medium Size	60 cm	2.40 cm	30 cm
Small Size	30 cm	1.20 cm	15 cm



C. Operational Standard .. 1

Apron, apron service and apron capacity and the size of tiedown point should be based on 5-year forecast. Apron should adequately accommodate based on a sea plane requiring onshore tiedown plus estimated busy period to conduct tiedowns.

Water aerodrome marking is in the form of an anchorage symbol, the marking standard is used as the marking of the waterbase. The marking is painted on a yard that is easily visible from the air. The marking is in yellow colour and at least 3 metres in size.



C. Operational Standard .. 2

Hangar, the location should be separated from the administration building and it should have a special lane in order to prevent conflicts with other seaplanes doing manoeuvres. Hangar as a place of storage and repair/maintenance shall also be used as an access for delivery of materials by service personnel without disruption. The hangar's required size and facilities depend on the number and types of sea planes in operation. The required additional area/size should be prepared for taxiing, turning and temporary parking of aircraft.

Waterbase shall have authoritative **personnel** on the sector of aviation safety, at least personnel having authority on the sector of aviation communication and seaplane landing service personnel.



D. Water Aerodrome Rescue and Fighting Service .. 1

Water aerodrome should provide minimum 2 **personnel of RFFFS** appropriate with RFFFS category requirements and the personnel have license od RFFFS with rating minimum is basic.

Category RFFS for water aerodrome :

- 1. Water aerodrome shall be provide RFFF facilities appropriate with RFFS category requirements.
- 2. RFFFS category based on the overall length of the large aircraft operated regularly in the water aerodrome.



D. Water Aerodrome Rescue and Fighting Service .. 2

Category RFFS for water aerodrome :

3. Category PKP-PK for water base consists of the following categories:

Water aerodrome	Overall length	Maximum		
RFFS category	of aircraft	width of fuselage		
	(meter)	(meter)		
1	< 9	2		
2	9 ≤x<12	2		
3	12≤x<18	3		
4	18≤x<24	4		



D. Water Aerodrome Rescue and Fighting Service .. 3

Minimum requirement of fire extinguishing material

should be provided in the RFFS vehicle in water aerodrome is as the following table:

Water	Mixed Performance Foam Quality B		Supplementary extinguisher (choose one)		
aerodrome RFFS category	The water needs to produce foam (liter)	The average emission foam (Liter / min)	Dry Chemcal Powder (kg)	CO ₂ (kg)	
1	230	230	45	90	
2	670	550	90	180	
3	1200	900	135	270	
4	2400	1800	135	270	



D. Water Aerodrome Rescue and Fighting Service .. 4

Water aerodrome to be equipped with **rescue equipment** were promulgated according to applicable regulations, The type and amount of rescue equipment are as follows :

Turne of equilibrium out	Water aerodrome RFFS category				
Type of equipment	1	2	3	4	
Axe, rescue, large, non-wedges type with	1	1	2	2	
serrated edge and 36-inch (91.4 cm) fiberglass					
handle; to include scabbard and pick head					
cover					
Blanket, fire resistant with storage pouch	1	1	2	2	
Cutter, bolt, 24 inch (61 cm)	1	1	1	1	
Cutter, cable, aircraft	1	1	1	1	
Prybar, 60 inch= 152.24 cm	1	1	1	1	



D. Water Aerodrome Rescue and Fighting Service .. 5

Turce of a main most	Water aerodrome RFFS category			
Type of equipment	1	2	3	4
Hammer, sledge, 8 pound (3.6 kg)	1	1	1	1
Hook, assault grapnel, 3 hooks, 2 pound (0.9 kg)	1	1	1	1
Medical kit, first aid/first responder trauma kit,	1	1	1	1
76 component minimum nylon tote bag				
Pike pole, 8 foot (3.6 m) with fiberglass handle	1	1	1	1
Manual type without auxiliary power source	1	1	1	1
Rescue kit, pneumatic air hammer standard	1	1	1	1
duty type, complete with spare air cylinder				
Saw, powered rescue, 14 inch (35.6 cm),	1	1	1	1
complete with two (2) spare blades)				

* one for each seating position on vehicle



INTERNATIONAL CIVIL AVIATION ORGANIZATION THE SECOND MEETING OF APAC WATER AERODROMES SMALL WORKING GROUP

Colombo - Srilanka, 29 February – 2 March 2016



AH RAL A

CUIP-

D. Water Aerodrome Rescue and Fighting Service .. 6

Skin penetrator (piercing applicator), for water or	1	1	1	1
foam application, manual type				
Skin penetrator, for water, foam, or dry chemical	1	1	1	1
application, pneumatic type, including carrying				
case, adaptor, and compressed air cylinder)				
Wrench, adjustable, 8 inch (20.3 cm)	1	1	1	1
Axe, rescue, small, non-wedge type with serrated	1	2	3	3
edge, sheath and insulated handle)				
Chisel, cold, 1 inch (2.5 cm)	1	1	1	1
Hacksaw, heavy duty, 12 inch (30.5 cm) with pistol	1	1	1	1
grip and six (6) assorted blades)				
Hammer, 1-1/4 pound (0.6 kg)	1	1	1	1
Hammer, 4 pound (1.8 kg)	1	1	1	1



B. Water Aerodrome Rescue and Fighting Service .. 7

Harness cutting tool	1	1	3	3
Pliers, side cutting, 7 inch (17.8 cm)	1	1	1	1
Plug, fuel line (hardwood)	3	3	3	3
Plug, fuel line (neoprene)	3	3	3	3
Rope line, nylon, 100 foot (30 m), 5/8 inch (16	1	1	1	1
mm))				
Srewdriver set three (3) phillips and three (3)	1	1	1	1
straight blade)				
Shears, sheet metal, straight cut	1	1	1	1
Wrecking bar (crowbar), 36 inch (91.4 cm))	1	1	1	1
Wrench, vice grip, 10 inch (24.5 cm)	1	1	1	1

ALLER CONTRACTOR ALLERANCE AND ADDRESS OF

INTERNATIONAL CIVIL AVIATION ORGANIZATION THE SECOND MEETING OF APAC WATER AERODROMES SMALL WORKING GROUP



Directorate General of Civil Aviation

Colombo - Srilanka, 29 February – 2 March 2016

E. Water Aerodrome Register





ALL ALL ALL AL

TERIMA KASIH ありがとう

Thank You